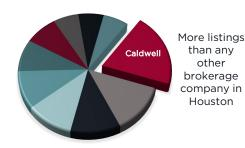


LAND MARKET UPDATE

Houston | Year-End 2020

CALDWELL COMPANIES#1 Land Team in Houston



Caldwell vs Top 10 Competitors

Caldwell By the Numbers

84 Total Transactions in 2020

55 Sold Listings

29 Buyer Rep Transactions

71 New Listings! (Thank you for trusting in us!)

\$75.4M Total Transaction Volume

895 Acres Sold

\$1.93 Average Price per SF

Houston Area Data

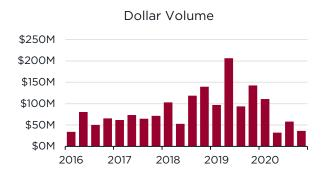
Transactions	
Total Acres Sold	28,970
# of Transactions	1344
Transactions by size (Ac):	
100+	52
50-99	73
25-49	102
10-24	303
1-9	596
<1	218
Total # of Transactions	1,344
Average Transaction Size	22 acres
Median Transaction Size	5 acres

Survey of Sale Prices	
Average Sale Price	\$713,004
Average Price per Acre	\$197,197
Average Price per SF	\$4.53
Median Sale Price	\$325,254
Median Price per Acre	\$30,621
Median Price per SF	\$0.70
Median Days on Market	237

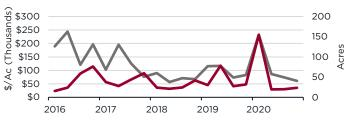
Source: CoStar, HAR, and In-house Data

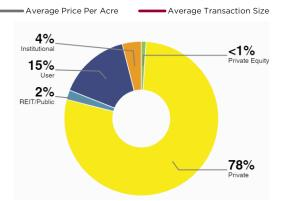
5-YEAR HISTORICAL DATA











Source: CoStar Group, Inc. Data

DEVELOPMENT

INVESTMENT

BROKERAGE

MANAGEMENT



CALDWELL BROKERAGE CLOSED TRANSACTIONS 2016 - 2020

